The Deans of the various iSchools are hosting a survey to offer a comparison of faculty, students, curriculum and financial aspects of all of the iSchools. This survey was first offered in 2012 and will be updated annually by participating schools. There were 38 questions (see the sample survey); below find responses to a select set of questions. Information provided below is exactly as provided by the iSchool; it has not yet been verified.

#### Faculty composition by rank

University Name	Professors	Associate Professors	Assistant Professors	Research Faculty	Professors of Practice	Lecturers	Post-docs	Adjuncts	Doctoral Students teaching
University of	101233013	1101233013	1101233013	racuity	Orractice	Lecturers	1031-0003	Aujuncis	teaching
Pittsburgh	7	12	6	1	0	3	1	0	0
	/	12	0	<b>⊥</b>	0	5	<b>1</b>	0	0
University of	10	45	10			10	0	20	
Texas at Austin	10	15	10	1	0	10	0	20	8
University of									
Illinois at Urbana-	-	_	_	_	_	_	_		
Champaign	8	6	9	2	0	0	0	88	15
The Pennsylvania									
State University	15	9	6	4	2	19	1	0	0
University of									
Wisconsin-									
Milwaukee	5	9	9	0	0	11	2	16	0
University of									
Kentucky	2	3	6	0	0	0	0	0	0
Indiana									
University	4	8	4	0	0	0	0	29	9
University of									
North Carolina at									
Chapel Hill	13	6	6	0	0	0	1	29	10
Wuhan									
University	34	31	0	0	0	0	12	0	0
University of									
Michigan	21	10	13	1	3	8	3	0	11
Syracuse									
University	11	15	5	6	14	0	3	0	0

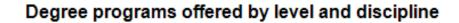
# Student Enrollment, by degree level

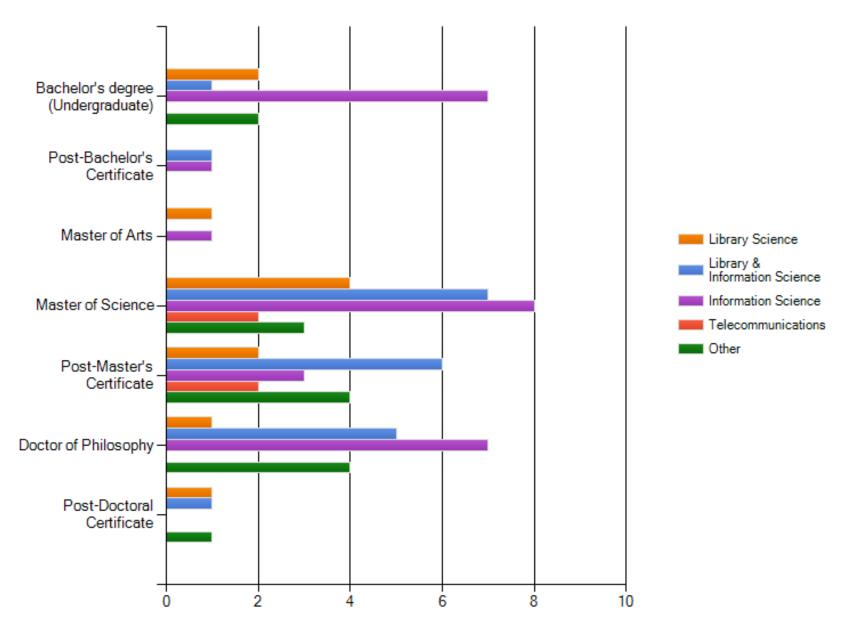
	Bachelor's degree			Non-
University Name	(Undergraduate)	Master's	Doctorate	degree
University of Pittsburgh	157	456	75	8
University of Washington	216	733	79	568
University of Texas at Austin		218	39	6
University of Illinois at Urbana-Champaign	0	598	51	32
The Pennsylvania State University	2251	5	93	0
University of Wisconsin-Milwaukee	425	477	25	26
University of Kentucky		250		
Indiana University	0	235	25	14
University of North Carolina at Chapel Hill	37	290	49	20
Wuhan University	1605	1102	317	
University of Michigan	0	396	55	0
Syracuse University	619	504	69	103

# Student Enrollment in Online Programs, by degree level

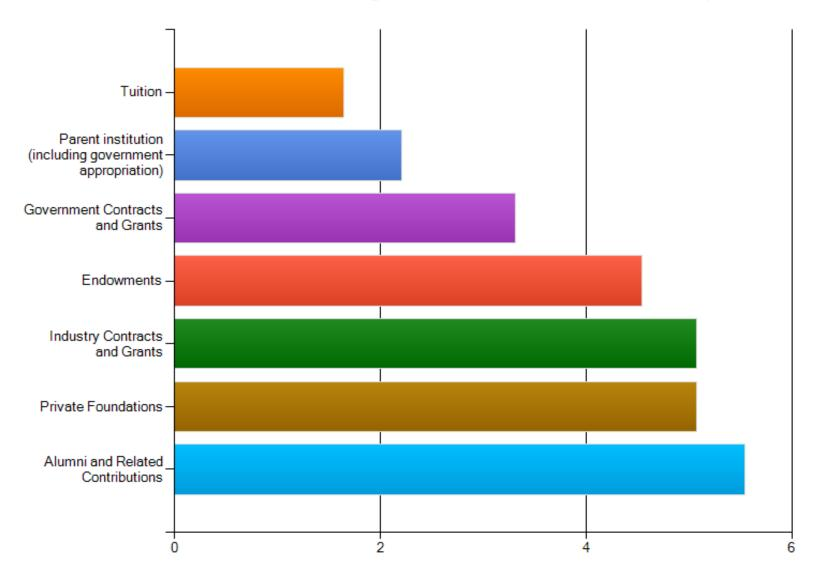
	Bachelor's degree			Non-
University Name	(Undergraduate)	Master's	Doctorate	degree
University of Pittsburgh		94		
University of Washington	0	222	0	
University of Illinois at Urbana-Champaign	0	359	0	30
The Pennsylvania State University	708	226	0	0
University of Wisconsin-Milwaukee	3	355	0	12
University of Kentucky		182		
Syracuse University		187	23	32

### **Degree Programs offered by the iSchools**





### Sources of iSchool Funding, ranked



### Sources of Funds (with 1 as the largest source and 7 as the smallest source)